

## Over the hooks indicator - cattle

Certified programs (e.g. MSA, PCAS or EU)

## Market information provided by MLA's National Livestock Reporting Service

# Victoria

### report generated on Monday for the week ending 2 Sep 2016

MLA's Victorian over-the-hook (OTH) indicators are weighted averages, derived from grids supplied by approximately 80% of the processing capacity in Victoria on a weekly basis.

#### What is an indicator?

An indicator is used to assess market trends. Consistent contributors and methodology mean they can accurately be used for this purpose. For cattle, given there is variation across regions and classes, MLA has a range of indicators to best match individual needs. Other non-agricultural examples of indicators include the All Ords or the Brent Crude Oil Index.

#### How are they calculated?

MLA's Victorian OTH indicators are weighted averages, based on each contributing processing plants annual cattle slaughter. The greater the plant's slaughter, the greater the weighting that plant's prices have upon the indicator - e.g. the prices offered from a plant processing 1,000 head/week will be twice that of a plant processing 500 head/week.

#### How to apply it?

The indicators should be used as a means of following rises and falls in the market and should not be assumed as the actual price received.

In addition, premiums and discounts to the OTH indicators may include, but are not limited to:

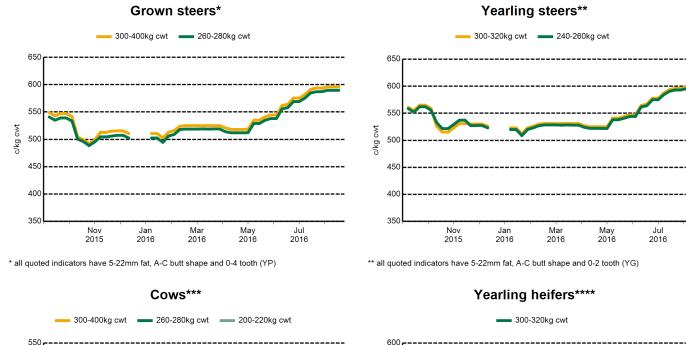
HGP statusBreed

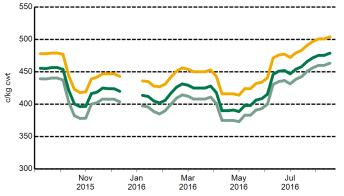
Bruises Dentition

- Weight
  - Fat depth
- Fat and meat colour
  Butt shape
  Al A OTH indicators, but many are excluded. Further penalties can apply fr

Some of these discounts and premiums are reflected in the MLA OTH indicators, but many are excluded. Further penalties can apply for incorrect or incomplete documentation, no NLIS tag, and any residue found in the meat deeming the carcase unfit for human consumption. Please consult your local processor for specific grids.

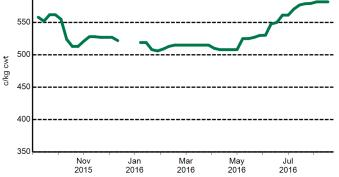
For the full indicator report, please refer to the following pages. To subscribe to the email report, please send a request to marketinfo@mla.com.au.





\*\*\* all quoted indicators have 3-12mm fat, A-D butt shape and 0-8 tooth (C)

### -----



\*\*\*\* all quoted indicators have 5-22mm fat, A-C butt shape and 0-2 tooth (YG)



# Over the hooks indicator - cattle

Market information provided by MLA's National Livestock Reporting Service

# Victoria

report date 02 Sep 2016

Over-the-hook indicators throughout Victoria held firm across most major indicators this week - with cow categories the exception, increasing marginally. With showers forecast during the week for some major producing regions, most contributors chose to leave quotes unchanged - with demand reportedly lifting in the physical market for appropriate female categories, resulting in a slightly dearer trend overall.

Grade	Weight Range (cwt kg)	Dentition	Muscle Score	Fat (mm)	Average (c/kg cwt)	Trend	
Yearlings							
Steers	220-240	0-2 (YG)	A-C	5-22	592	NC	
	240-260	0-2 (YG)	A-C	5-22	596	NC	
	260-280	0-2 (YG)	A-C	5-22	598	NC	
	280-300	0-2 (YG)	A-C	5-22	599	NC	
	300-320	0-2 (YG)	A-C	5-22	599	NC	
Heifers	220-240	0-2 (YG)	A-C	5-22	570	NC	
	240-260	0-2 (YG)	A-C	5-22	574	NC	
	260-280	0-2 (YG)	A-C	5-22	577	NC	
	280-300	0-2 (YG)	A-C	5-22	579	NC	
	300-320	0-2 (YG)	A-C	5-22	582	NC	
Grown Steers							
	240-260	0-4 (YP)	A-C	5-22	580	NC	
	2.0 200	0-6 (PR)	A-C	5-22	574	NC	
		0-8 (S)	A-C	5-22	555	NC	
	260-280	0-4 (YP)	A-C	5-22	590	NC	
	200 200	0-6 (PR)	A-C	5-22	585	NC	
		0-8 (S)	A-C	5-22	566	NC	
	280-300	0-4 (YP)	A-C	5-22	593	NC	
	200 500	0-6 (PR)	A-C	5-22	588	NC	
		0-8 (S)	A-C	5-22	570	NC	
	300-400	0-4 (YP)	A-C	5-22	596	NC	
	500 -00	0-4 (TP) 0-6 (PR)	A-C A-C	5-22	590	NC	
		0-8 (S)	A-C A-C	5-22	572	NC	
		00(3)		5-22	572		
_							
Cows				10.00		2	
	180-200	0-8 (C)	A-D	13-22	444	3	
		0-8 (C)	A-D	3-12	451	3	
		0-8 (C)	A-E	0-32	438	3	
	200-220	0-8 (C)	A-D	13-22	464	3	
		0-8 (C)	A-D	3-12	470	3	
		0-8 (C)	A-E	0-32	457	3	
	220-240	0-8 (C)	A-D	13-22	471	3	
		0-8 (C)	A-D	3-12	476	3	
		0-8 (C)	A-E	0-32	463	3	

Grade	Weight Range (cwt kg)	Dentition	Muscle Score	Fat (mm)	Average (c/kg cwt)	Trend
	240-260	0-8 (C)	A-D	13-22	478	3
		0-8 (C)	A-D	3-12	487	3
		0-8 (C)	A-E	0-32	470	3
	260-280	0-8 (C)	A-D	13-22	490	3
		0-8 (C)	A-D	3-12	496	3
		0-8 (C)	A-E	0-32	479	3
	280-300	0-8 (C)	A-D	13-22	493	3
		0-8 (C)	A-D	3-12	499	3
		0-8 (C)	A-E	0-32	482	3
	300-400	0-8 (C)	A-D	13-22	500	3
		0-8 (C)	A-D	3-12	504	3
		0-8 (C)	A-E	0-32	489	3
Bulls						
	260-280	0-8 (B)	A-E	0-32	438	NC
	280-300	0-8 (B)	A-E	0-32	441	NC
	300-320	0-8 (B)	A-E	0-32	445	NC
	320-440	0-8 (B)	A-E	0-32	446	NC

Disclaimer:

© MLA 2016. No part of this publication may be reproduced in any form or by any means without prior written permission of MLA. MLA makes no representations and to the extent permitted by law excludes all warranties in relation to the information contained in this publication. MLA is not liable to you or to any third party for any losses, costs or expenses, including any direct, indirect, incidental, consequential, special or exemplary damages or lost profit, resulting from any use or misuse of the information contained in this publication. Information contained in this publication a variety of third party sources which have not been verified by MLA.